

EVQ8616-L-6-00A

High Efficiency, 6A, 6V Synchronous Step-down Converter Evaluation Board

DESCRIPTION

The EVQ8616-L-6-00A is an evaluation board for the MPQ8616GL-6, a high efficiency monolithic synchronous step-down converter.

The Evaluation Board can deliver 6A continuous load current from a 3V to 6V input with excellent load and line regulation.

Constant-On-Time (COT) control mode provides fast transient response and eases loop stabilization.

The Evaluation Board can be turned on or shut down via a remote ON/OFF input that is reference to ground. This input is compatible with popular logic devices.

ELECTRICAL SPECIFICATION

Parameter	Symbol	Value	Units
Input Voltage	V _{IN}	3 – 6	V
Output Voltage	V _{OUT}	1.2	V
Output Current	I _{OUT}	6	А
Switching Frequency	f _{SW}	600	kHz

FEATURES

- Wide 3V to 6V Operating Input Range
- 6A Output Current
- 19.8m Ω /15.3m Ω Internal Power MOSFETs
- Proprietary Switching Loss Reduction Technique
- Adaptive COT for Ultrafast Transient Response
- 1% Reference Voltage Over -20 to +85 Junction Temperature Range
- Programmable Soft Start Time
- Pre-Bias Start up
- Programmable Switching Frequency from 300kHz to 1MHz.
- Non-Latch OCP, Non-Latch OVP Protection and Thermal Shutdown
- Available in a QFN3x4 package

APPLICATIONS

- Telecom System Base Station
- Networking System
- Server
- Personal Video Recorders
- Flat Panel Television and Monitors
- Distributed Power Systems

All MPS parts are lead-free and adhere to the RoHS directive. For MPS green status, please visit MPS website under Products, Quality Assurance page. "MPS" and "The Future of Analog IC Technology", are Registered Trademarks of Monolithic Power Systems, Inc.

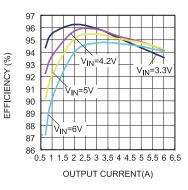
EVQ8616-L-6-00A EVALUATION BOARD



(L × W × H) 8.55cm × 8.55cm × 1.6cm

Board Number	MPS IC Number	
EVQ8616-L-6-00A	MPQ8616GL-6	

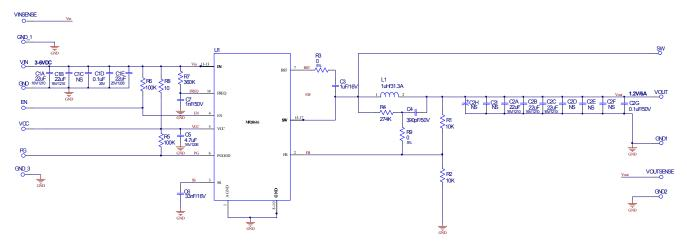
Efficiency



tev.1.0 www.MonolithicPower.com MPS Proprietary Information. Patent Protected. Unauthorized Photocopy and Duplication Prohibited. © 2013 MPS. All Rights Reserved.



EVALUATION BOARD SCHEMATIC



EVQ8616-L-6-00A BILL OF MATERIALS

Qty	Ref	Value	Description	Package	Manufacture	Part Number
7	C1A, C1B, C1C, C2A, C2B, C2C, C2D	22uF	Ceramic Capacitor; 16V;X7R;	1210	Murata	GRM32ER71C226K E18L
2	C1D, C2G	0.1uF	Ceramic Capacitor; 50V;X7R;0603;	0603	Murata	GRM188R71H104KA 93D
1	C1E	22uF	Ceramic Capacitor; 25V;X5R	1206	Murata	GRM31CR61E226K E15
4	C2E, C2F,C2H,C2I	NS	Ceramic Capacitor; 16V;X7R;	1210	Murata	GRM32ER71C226K E18L
1	C3	1uF	Ceramic Capacitor; 16V;X7R;0603;	0603	Murata	GRM188R71C105KA 12D
1	C4	390pF	Ceramic Capacitor; 50V;X7R;0603	0603	LION	0603B391K500T
1	C5	4.7uF	Ceramic Capacitor; 16V;X7R;1206	1206	Murata	GRM31CR71C475K A01
1	C6	33nF	Ceramic Capacitor; 16V;X7R;0603;	0603	Murata	GRM188R71C333KA O1D
1	C7	1nF	Ceramic Capacitor; 50V;X7R;0603;	0603	Murata	GRM188R71H102KA 01D



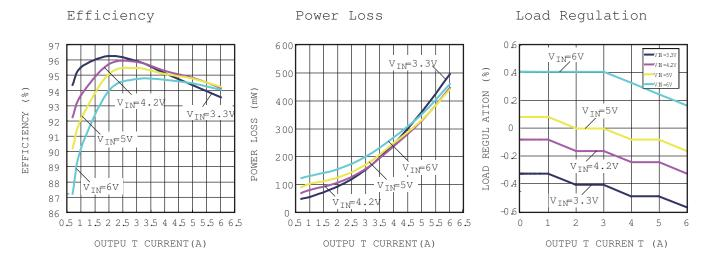
EVQ8616-L-6-00A BILL OF MATERIALS (continued)

Qty	Ref	Value	Description	Package	Manufacture	Part Number
9	EN, GND2, GND_1, GND_3, PG, SW, VCC, VINSENSE, VOUTSENSE		Connector	CONN/1M M		
4	GND, GND1, VIN, VOUT		Connector	CONN/2M M		
1	L1	1uH	Inductor;1uH; 1.72mOhm;31.3A	SMD	токо	FDU1250C-1R0M
2	R1, R2	10K	Film Resistor;1%;	0603	Yageo	RC0603FR-0710KL
2	R3, R9	0	Film Resistor;5%;	0603	Yageo	RC0603JR-070RL
1	R4	274K	Film Resistor;1%	0603	Yageo	RC0603FR-07274KL
2	R5, R6	100K	Film Resistor;1%;	0603	Yageo	RC0603FR-07100KL
1	R7	360K	Film Resistor;1%	0603	Yageo	RC0603FR-07360KL
1	R8	10	Film Resistor;1%;	0603	Yageo	RC0603FR-0710RL
1	U1		Step Down Converter	QFN 3X4	MPS	MPQ8616GL-6

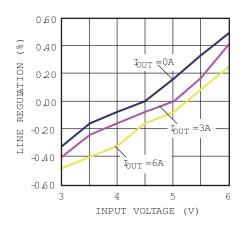


EVB TEST RESULTS

Performance waveforms are tested on the EVQ8616-L-6-00A. $V_{IN} = 5V$, $V_{OUT} = 1.2V$, L = 1.0µH, T_A = 25°C, unless otherwise noted.



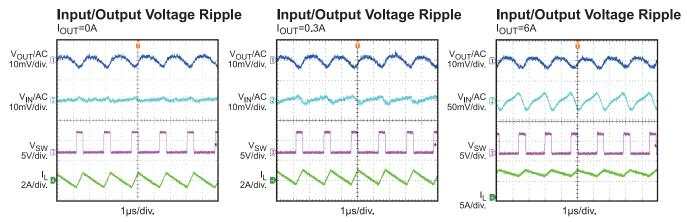
Line Regulation

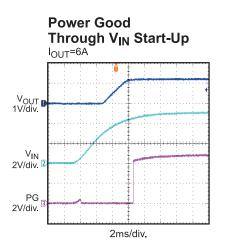


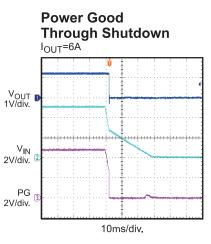


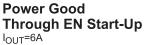
EVB TEST RESULTS (continued)

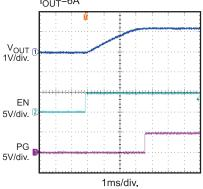
Performance waveforms are tested on the EVQ8616-L-6-00A. V_{IN} = 5.0V, V_{OUT} =1.2V, L = 1.0µH, T_A = 25°C, unless otherwise noted.

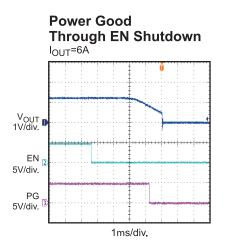




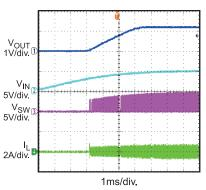




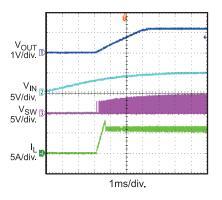












ev.1.0 www.MonolithicPower.com MPS Proprietary Information. Patent Protected. Unauthorized Photocopy and Duplication Prohibited. © 2013 MPS. All Rights Reserved.



EVB TEST RESULTS (continued)

Performance waveforms are tested on the EVQ8616-L-6-00A. V_{IN} = 5.0V, V_{OUT} =1.2V, L = 1.0µH, T_A = 25°C, unless otherwise noted.



www.MonolithicPower.com

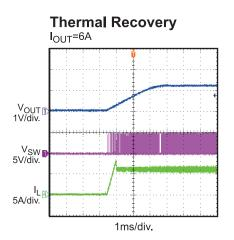
MPS Proprietary Information. Patent Protected. Unauthorized Photocopy and Duplication Prohibited. © 2013 MPS. All Rights Reserved.





EVB TEST RESULTS (continued)

Performance waveforms are tested on the EVQ8616-L-6-00A. V_{IN} = 5.0V, V_{OUT} =1.2V, L = 1.0µH, T_A = 25°C, unless otherwise noted.





PRINTED CIRCUIT BOARD LAYOUT

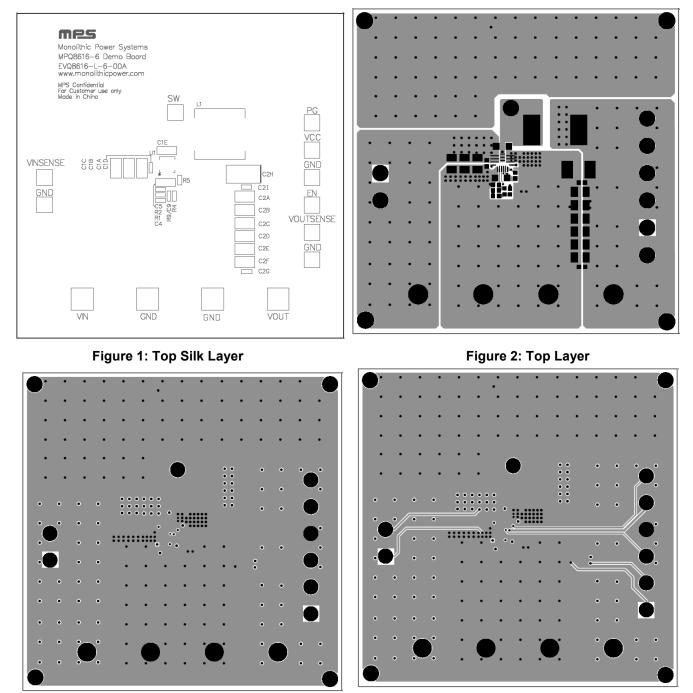


Figure 3: Inner Layer1

Figure 4: Inner Layer2



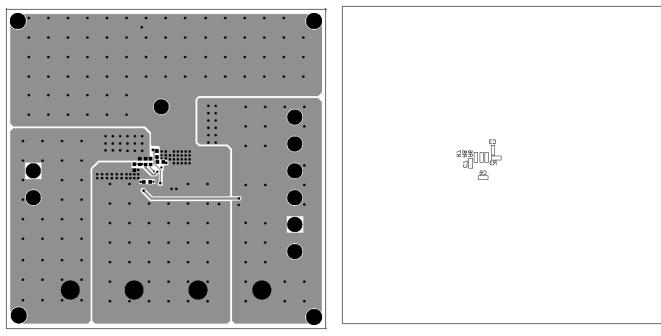


Figure 5: Bottom Layer

Figure 6: Bottom Silk Layer



QUICK START GUIDE

- 1. Connect the positive and negative terminals of the load to the VOUT and GND pins respectively.
- 2. Preset the output of power supply between 3V and 6V, and then turn off the power supply.
- 3. Connect the positive and negative terminals of the power supply output to the VIN and GND pins respectively:
- 4. Turn the power supply on. The MPQ8616GL-6 will automatically start up.
- 5. To use the Enable function, apply a digital input to the EN pin. Drive EN higher than 2V to turn on the regulator or less than 0.4V to turn it off.
- 6. Use R1 and R2 to set the output voltage within VFB=0.6V. Follow the Application information section in the device datasheet to select the proper value of R1, R2, inductor and output capacitor values when output voltage is changed.
- 7. If low ripple at light loads is needed, then use TOKO 1.2uH or 1.5uH L1. But with the larger L1, the transient response peak to peak value will become larger too.

NOTICE: The information in this document is subject to change without notice. Please contact MPS for current specifications. Users should warrant and guarantee that third party Intellectual Property rights are not infringed upon when integrating MPS products into any application. MPS will not assume any legal responsibility for any said applications.